


# Grade 2: French Horn

Total Marks: 150 Pass: 100 Pass with Merit: 120 Pass with Distinction: 130


#### Scales and Arpeggios: (20 Marks)



Scales and arpeggios are to be prepared tongued and slurred and must be played from memory.

#### Flexibility Exercises: (15 Marks)


Play both exercises for either F or Bb horn on each valve combination 0-2-1-12-1-2-0



Aim for a good sound and the smoothest slurs you can manage using good air support for you diaphragm.

Pieces: choose 3 pieces to play, at least one from each page. (25 marks)









#### Questions: (10 Marks)

You will be asked questions about the pieces you choose to play:

<ul> <li>note lengths</li> <li>note names</li> <li>rests</li> <li>dynamics</li> <li>Italian terms</li> <li>key signatures</li> <li>time signatures</li> <li>ties</li> <li>slurs</li> </ul>	Allegro Vivace Allegretto Tempo di Valse Tempo di Marcia (	quick lively quite fast at the speed of a l at the speed of a l metronome mark r 120 crotchets per r	March meaning
Staccato Tenuto accents etc	semibreve 4 bed dotted minim 3 bed minim 2 bed	ats quaver	1 beat ½ beat ¼ beat
p piano soft	f forte	loud	

p mp pp	-	moderately very soft	soft	mf	2	loud moderately loud very loud
	Crescendo (cresc.) Diminuendo (dim.)		getting louder (crescend getting quieter (diminue			

### Aural Tests: (15 Marks)

- 1. Clap the rhythm of a short tune after two hearings.
- 2. Listen to it a third time and then say whether is has 2 or 3 beats in a bar. Beat time when it is played again.
- 3. Sing or hum a short tune after two hearings, or buzz it on your mouthpiece.
- 4. Play a note specified by the examiner and then any major interval above it. Eg; the examiner may ask for C and a major sixth higher. You would play C and A. (Only notes from the scale known will be used.)
- 5. Find on your instrument 3 notes played by the examiner on the piano or their instrument.

## **Sight Reading:** (15 Marks)

You will be asked to play a piece at sight. You will have a chance to have a look at the piece and try it before you perform.

