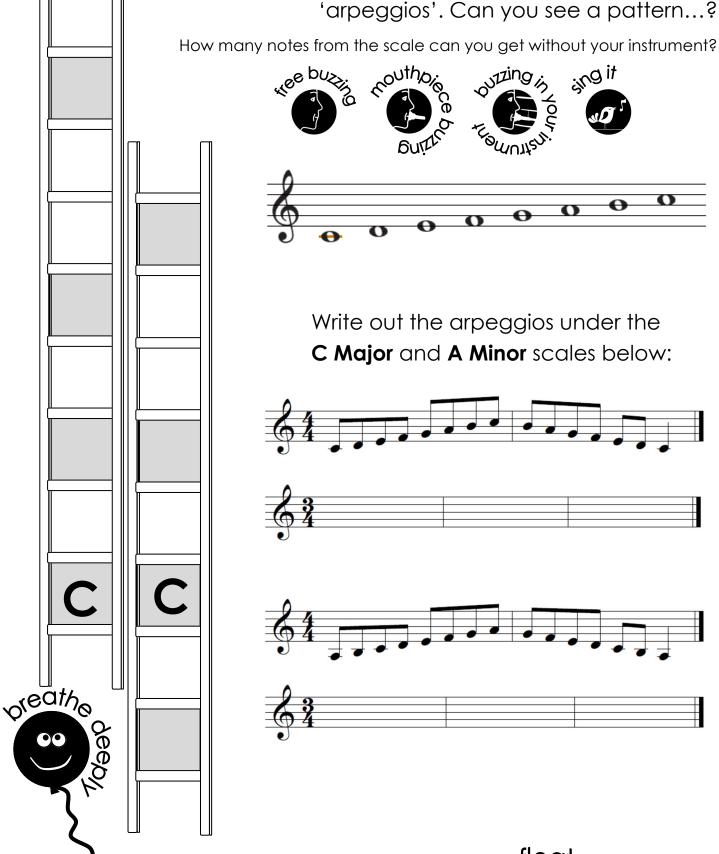


NMPAT Grade One Scales

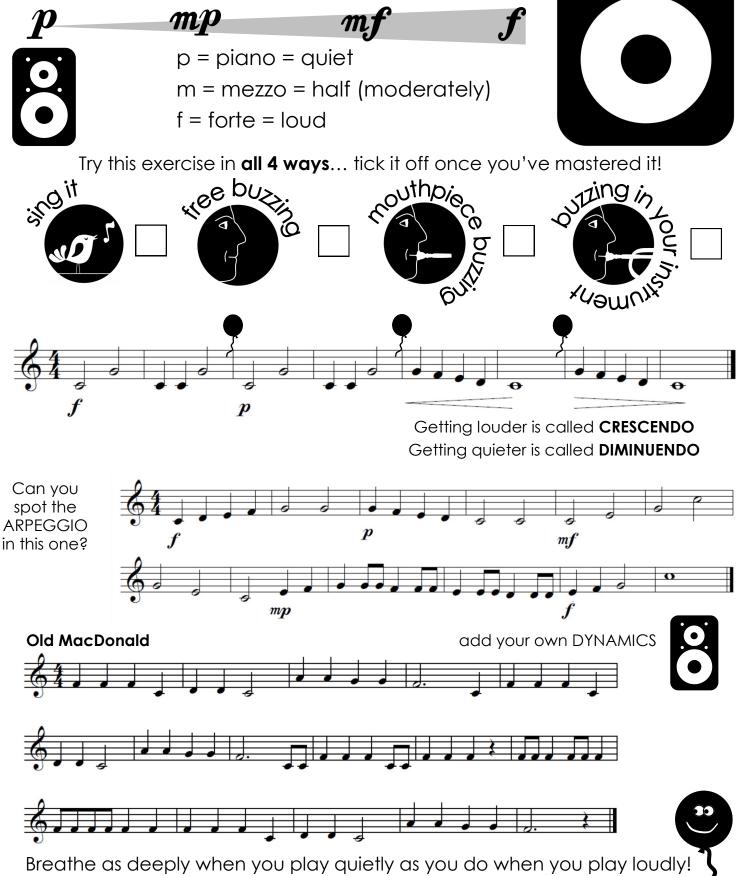
People learn scales in different ways. Some people find looking at traditional notes easier, or you may find it easier to remember the patterns in the ladders. The highlighted boxes are the notes for the



Fill your lungs before you start to help you float to the top!

Dynamics This word means all things to do with Volume Control

We know how loud to play because there are letters that tell us. The letters stand for Italian words that mean quiet and loud etc.




Articulation 101 The Slur!

The big curvy line either over or under the notes means you have to 'slur' those notes together. So you play all the notes within the line without stopping blowing, and without using your tongue.






Once you feel confident try slurring up to some higher notes...



...and now with some of those DYNAMICS!



why not add your own articulation...?

Articulation 102 Dots & Dashes Staccato & Tenuto

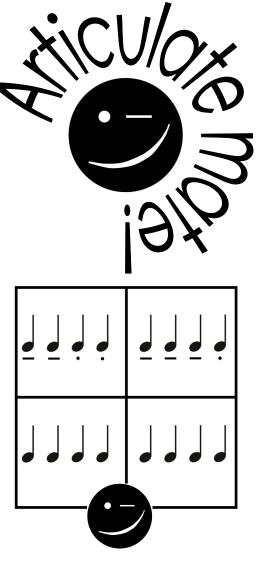
A dot under or over a note is called **STACCATO Play these notes short and detached** A dash under or over a note is called **TENUTO**

Play these notes sustained for their full length

Make sure you breathe as deeply for both sorts of articulation!

Try playing these all TENUTO Then play them all STACCATO






Old MacDonald's cousin from the North





Articulation 103 Mix it up! Staccatos & Slurs

Try playing up and down your scales using these patterns...







This Old Man












Count it out...1 + 2 + 3 + 4 +

A dot after a crotchet adds half a beat. **DOTTED CROTCHET** To make the rhythm add up to 2 beats we pair it with a quaver.

A **TIE** looks like a slur except it is only ever between 2 notes of the same pitch. Play them as one longer note.

All the boxes in this articulation grid add up to 4. Can you spot which ones would sound the same...?







3 beats in a bar

When you see the TIME SIGNATURE 3/4, it means 3 crotchet beats (quarter notes) in each bar. All of these lines fit together so you can play or sing them with your friends. You can also conduct while they play.

Try clapping these before you play them...







